

A spatio-temporal contrast of the predatory impact of an invasive freshwater crustacean

Josephine C. Iacarella^{1,2}*, Jaimie T. A. Dick³ and Anthony Ricciardi^{1,2}

¹Group for Interuniversity Research in Limnology and Aquatic Environment, McGill University, Montreal, QC H3A 0C4, ²Redpath Museum and Department of Biology, McGill University, 859 Sherbrooke Street West, Montreal, QC H3A OC4, Canada, ³Institute for Global Food Security, School of Biological Sciences, M.B.C., Queen's University Belfast, 97 Lisburn Road, Belfast BT9 7BL, Northern Ireland, UK

ABSTRACT

Aim Impacts of invasive species may vary across invasion gradients, owing to trait-based sorting of individuals through dispersal: those aggregating at invasion fronts may be more aggressive and voracious. We examine, in the field and laboratory, variation in the predatory impacts of an invasive Ponto-Caspian crustacean *Hemimysis anomala* G.O. Sars, 1907 at two sites along a spatio-temporal gradient of invasion.

Location Republic of Ireland.

Methods We used reciprocal transplant field-deployed mesocosms to compare predation rates of invasion front and well-established *H. anomala* on natural zooplankton assemblages. In the laboratory, we measured the functional response (relationship between predation rate and prey supply) of *H. anomala* from both sites, for a per capita mechanistic comparison of predation efficiency. We also assessed prey selectivity of *H. anomala* in the mesocosm experiments to further compare feeding behaviour. Finally, we used a correlative approach to assess the community impact of *H. anomala* across sites, including a nearby uninvaded site, by comparing zooplankton diversities and densities.

Results Invasion front *H. anomala* had higher predation rates than well-established *H. anomala* at high *in situ* zooplankton densities. Invasion front *H. anomala* also had higher functional responses – in particular showing higher 'attack rates' – indicating a heightened ability to locate and capture prey. Prey selectivity was consistent across the spatio-temporal contrast, with positive selection for cladocerans. Zooplankton diversity and density declined with time since *H. anomala* invasion, both being maximal at the uninvaded site.

Main conclusions Our study, for the first time, (1) reveals differences in predatory per capita effects and associated behavioural traits between two sites along a spatio-temporal invasion gradient and (2) shows a negative community-level impact of the invasive *H. anomala* in natural water bodies. Further spatio-temporal comparisons of predatory per capita effects of invaders are needed to assess the generality of these results.

Keywords

Functional response, impact, invasion front, invasive species, per capita effect, zooplankton.

Diversity and Distributions

A Journal of Conservation Biogeography

*Correspondence: Josephine C. Iacarella, Redpath Museum and Department of Biology, McGill University, 859 Sherbrooke Street West, Montreal, QC H3A OC4, Canada. E-mail: josie.iacarella@gmail.com

INTRODUCTION

The impacts of invasive species can vary greatly over their invaded ranges, such that they may reduce – or even extirpate – native species at some locations, but coexist with them elsewhere (Mack *et al.*, 2000; Strayer *et al.*, 2006; Ricciardi *et al.*, 2013). Invader ecological impact is a function of

the per capita effect (i.e. resource consumption rates of individuals), abundance and range of the species (Parker *et al.*, 1999; Dick *et al.*, 2014). Per capita effects may vary in part owing to non-random sorting and segregation of individuals during the dispersal process (Burton *et al.*, 2010; Phillips *et al.*, 2010a). As an invasive species spreads, those individuals that have a higher physical ability (Llewellyn *et al.*, 2010; Phillips *et al.*, 2010a) and behavioural tendency for dispersal (Cote *et al.*, 2010a,b) move to the invasion front (Crooks, 2005; Phillips *et al.*, 2010a; Chapple *et al.*, 2012). Assortative mating leads to adaptation towards increased dispersal abilities, while propagating positively or neutrally linked behavioural traits (Burton *et al.*, 2010; Phillips *et al.*, 2010a), such as heightened movement (Alford *et al.*, 2009), aggression (Duckworth & Badyaev, 2007) and reduced sociability (Cote *et al.*, 2010b). Such differences in physical and behavioural traits may alter the per capita effects – and hence the ecological impacts (Dick *et al.*, 2014) – of invasive species along their invaded ranges (see Table 1 for results from other studies comparing traits of invasive animals along temporal gradients).

Few studies have examined variation in consumptive per capita effects of invasive species in general or, in particular, along spatio-temporal invasion gradients; in animal studies comparing traits across such gradients, 85% focus on dispersal traits, whereas none directly measure foraging traits (Lopez *et al.*, 2012). Faster growth rate (Phillips, 2009; Brown *et al.*, 2013), higher gut fullness (Raby *et al.*, 2010; Lopez *et al.*, 2012) and larger body size (Brandner *et al.*, 2013; J.C.I. pers. obs.) have been observed in individuals at invasion fronts, but an unresolved issue is whether these traits stem from differences in resource quality/availability or from differences in the invader created by the dispersal process (Raby *et al.*, 2010; Lopez *et al.*, 2012; Brandner *et al.*,

2013; Brown et al., 2013). Comparisons of consumptive per capita effects between invasive and native species have shown that invasive species exhibit increased foraging activity compared to native species (Rehage et al., 2005; Dodd et al., 2014; Alexander et al., 2014), and newly invading populations display increased foraging innovation compared to separate, well-established populations (Martin & Fitzgerald, 2005). However, these studies do not consider the adaptive effects of dispersal within a population by comparing individuals along a single gradient of invasion (Phillips et al., 2010a). The dispersal process may lead to differences in foraging behaviour that could increase impact on native communities at invasion fronts. Therefore, quantifying differences in per capita effects along invaded ranges may enhance our predictive understanding of how impacts vary with time since invasion.

Here, we assessed, in the field and laboratory, the per capita effects of a known invasive predator (the bloody red mysid shrimp *Hemimysis anomala* G.O. Sars, 1907) from two sites that delineate a spatio-temporal gradient of invasion. Native to the freshwater margins of the Black Sea basin, *H. anomala* has invaded western Europe (including Ireland) and North America within the past decade. Adult *H. anomala* are voracious consumers of zooplankton, especially cladocerans (Gallagher *et al.*, 2011). Indeed, comparisons of pre- and post-invasion observations of aquatic communities in a Dutch reservoir implicate *H. anomala* as the cause of

Table 1 Tests of traits of invasive animals along temporal invasion gradients showing physical and behavioural differences that may lead to higher per capita effects of invasion front individuals (IF) compared with well-established individuals (WE). Results that support this hypothesis are in bold.

Taxa	Site	Traits compared	Result	Reference
African Jewelfish,	Everglades National Park,	Body size	IF > WE	Lopez et al. (2012)
Hemichromis letourneuxi	United States	Body condition	IF > WE	
		Reproductive investment	IF > WE	
		Boldness	IF = WE	
		Dispersal tendency	IF = WE	
Cane toad, <i>Rhinella marinus</i>	Queensland & Northern	Dispersal tendency	IF > WE	Alford et al. (2009)
	Territory, Australia	Dispersal rate	IF > WE	
		Movement endurance	IF > WE	Llewellyn et al. (2010)
		Movement speed	IF = WE	
		Dispersal distance	IF > WE	Phillips et al. (2010b)
	Northern Territory, Australia	Body size	IF > WE	Brown et al. (2013)
		Body condition	IF > WE	
		Growth rate	IF > WE	
Round Goby,	Lake Ontario region, Canada	Body size	IF < WE	Ray & Corkum (2001)
Neogobius melanostomus	Lake Erie region, Canada	Gut fullness	IF > WE	Raby et al. (2010)
		Body size	IF > WE	Gutowsky & Fox (2011)
		Body size	IF < WE	Brownscombe & Fox (2012)
	Danube River,	Body size	IF > WE	Brandner et al. (2013)
	Austria & Germany	Body condition	IF > WE	
		Trophic level	IF > WE	
		Reproductive investment	IF < WE	
Western bluebird, <i>Sialia mexicana</i>	Montana, United States	Aggression	IF > WE	Duckworth & Badyaev (2007)

severe declines in zooplankton (Ketelaars *et al.*, 1999) – a common impact of freshwater mysid introductions (Ricciardi *et al.*, 2012). Ireland has a native mysid (*Mysis salemaai* Audzijonyte & Vainola, 2005) that is closely related to *H. anomala*, although the invader is a more efficient predator (Dick *et al.*, 2013). As such, the ongoing invasion of *H. anomala* in Ireland has generated concern over potential disruptions to aquatic food webs and fisheries in natural water bodies (Dick *et al.*, 2013).

Using in situ field mesocosms and laboratory functional response experiments, we tested the hypothesis that invasion front H. anomala have a higher predatory impact owing to greater per capita effects. Functional response - the relationship between predation rate and prey supply - provides a mechanistic measurement of differences in predation efficiency. Relative functional response comparisons can be used to predict the magnitude of impact in the field (Dick et al., 2014) through analyses of invasive species and trophically similar natives (Haddaway et al., 2012; Barrios-O'Neill et al., 2014a,b; Alexander et al., 2014), and of invaders in different environmental contexts (Alexander et al., 2012; Iacarella et al., 2015). We also tested for variation in prey selectivity of H. anomala in the mesocosm experiments, given that plastic feeding behaviours may be characteristic of individuals at invasion fronts (Sol & Lefebvre, 2000; Sol et al., 2002; Martin & Fitzgerald, 2005). Finally, we assessed the community-level impact of *H. anomala* by comparing zooplankton diversities and densities between three sites of differing invasion history (one uninvaded, one recently invaded and one where H. anomala is well established). This study is a first attempt at understanding how per capita consumptive effects vary along spatio-temporal gradients of invasion. Although we contrasted sites from a single invasion gradient, we provide two lines of evidence - from mesocosm and functional response experiments, respectively - to comprehensively assess predatory differences between invasion front and well-established H. anomala. In addition, our reciprocal transplant design controls for local environmental effects on predatory behaviour to reveal inherent differences in the per capita effects of invasion front and well-established individuals.

METHODS

Mesocosm field experiments: data collection

Reciprocal transplant field experiments were run with natural zooplankton densities to compare predation rates of *H. ano-mala* from an invasion front and well-established site, while accounting for potential environmental differences between sites that may have influenced predation rates. *Hemimysis anomala* predation rates were compared at two sites along a spatio-temporal invasion gradient in August 2012 in the Shannon River basin at (1) Lough Key ('invasion front', 53°59'7.34" N, 8°14'0.68" W), where the invader was found in low abundances in 2009, and (2) Lough Derg

('well-established site', 52°54'18.88" N, 8°20'43.27" W), where H. anomala was discovered in Ireland in 2008 (Minchin & Holmes, 2008; Minchin & Boelens, 2010). Lough Allen (54°2'54.99" N, 8°3'2.05" W) was used as a comparator site, because it contains the native mysid but not the invader ('uninvaded site', Fig. 1; Gallagher et al., 2011). Mesocosm experiments (and functional response experiments; see below) were run using size-matched H. anomala individuals from invasion front and well-established sites [lengths: $9.5 \pm 0.1 \text{ mm} (\pm 1 \text{ SE}; n = 40) \text{ and } 9.8 \pm 0.2 \text{ mm}, \text{ respec-}$ tively] to control for the effect of body size on per capita consumption, recognizing that potential site differences may have influenced growth rates and body size. Habitat conditions measured at the start and end of each experimental trial showed that conductivities did not differ substantively between invasion front (407-430 µS cm⁻¹) and well-established sites (433-440 µS cm⁻¹), and temperature differences never exceeded 2 °C (range 15.3-17.4 °C).

Mesocosm experimental design was similar to that of Vanderploeg *et al.* (1982, 1993), whereby control mesocosms without *H. anomala* were run simultaneously to estimate starting zooplankton densities in experimental mesocosms. On two successive nights at invasion front and wellestablished sites, six replicates (six control containers without *H. anomala* and six experimental containers with

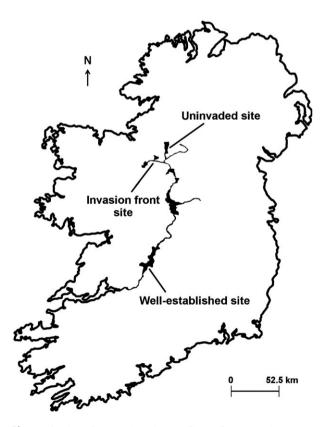


Figure 1 Sites along an invasion gradient of *Hemimysis anomala* in Ireland. Map adapted from Ezilon maps (http://ezilon.com).

H. anomala) were run with reciprocal transplants of *H. anomala* from both sites. One to two nights prior to the experiment, *H. anomala* was collected with vertical phytoplankton net tows and held in water from the site at ambient water temperatures (13.4–16.7 °C). At the uninvaded site, 12 mesocosms were run without *H. anomala* on one night. This ensured similar treatment of zooplankton across sites to enable comparisons of community diversity and density among the three sites.

To collect zooplankton prey for the mesocosms, an 8.2 L messenger-operated water sampler was deployed at 1 m depth and emptied twice each into 12 opaque plastic, cylindrical containers to a total volume of 16.4 L of water per container. Eight H. anomala were then introduced to each of the six experimental containers (three containers each received H. anomala from the invasion front and well-established sites). No H. anomala were added to the six control containers. Containers were then sealed and placed in the water with weights to submerge the containers just below surface level, with the following exception: on the second night at the well-established site, experiments were kept on a rowboat to simulate the wave conditions from the night before, whereas the marina had become too rough to place the containers directly in the water. All experiments were left overnight for 8 h, from 23:00 h to 07:00 h.

Upon completion of the experiments, water from the mesocosms was poured over a 63 μ m Nitex mesh filter held between two 1 mm sieves to exclude debris. *Hemimysis anomala* were taken off of the sieve and placed in a vial with 70% ethanol. The mesh with zooplankton prey was then rinsed with tap water into a small container, and zooplankton were preserved in Lugol's solution for subsequent identification. Zooplankton samples were identified and separated into cladocerans, copepod adults and copepod nauplii, while cladocerans were further identified down to family for diversity assessments (see 'Zooplankton assemblage: data analysis').

Mesocosm experiments: data analysis

Per capita predation rates [(control – experiment)/ $(time \times number of predators)]$ were calculated by averaging the number of zooplankton counted in the controls from each night and subtracting the experimental zooplankton counts for the corresponding nights. By averaging control counts, we assumed that each experimental mesocosm started with the same number of zooplankton; we do not pair control and experimental mesocosms, as this would arbitrarily influence the calculated predation rates. We analysed predation rates of H. anomala using a two-way nested analysis of variance (ANOVA) that included the factors of H. anomala origin (invasion front versus well established) and control zooplankton density nested within the site of the experiment. Tukey's honest significant differences (HSDs) were used for post hoc analysis. Data were normally distributed (K–S test, P = 0.2).

Functional response experiments: data collection

There are two defining parameters of the functional response: the attack rate characterizes the ability of the predator to search for and capture its prey (indicated primarily by the initial slope of the curve), whereas the maximum feeding rate is the inverse of the time needed to handle and digest a prey item (1/handling time, indicated by the asymptote of the curve; Holling, 1959, 1966; Jeschke et al., 2002). These parameters were measured in the laboratory for H. anomala individuals from both the invasion front and well-established sites. Experimental animals were used within 2 weeks of collection and held in their habitat water at 17 °C. Daphnia magna were used as prey and were size matched using 180 µm Nitex mesh and visual selection of the smallest size classes (approximately 1-2 mm). Hemimysis anomala individuals were starved for 24 h to standardize hunger before being placed individually into containers with 170 mL of dechlorinated tap water and Daphnia densities of 4, 6, 8, 10, 16, 20, 30, 40, 60, 80 and 120. Controls without H. anomala were run simultaneously at the highest prey density to ensure prev survival rates of at least 90%. Experiments were run in the dark for 12 h, after which H. anomala was removed and preserved in ethanol and surviving Daphnia counted. Trials with H. anomala that moulted during the experiments were omitted and repeated. All prey densities were repeated three times.

Functional response experiments: data analysis

We used generalized linear models with binomial distributions to assess the effect of H. anomala origin and prey density on the amount of prey eaten. We then determined whether the functional response was of Type II or Type III, following the methods of Alexander et al. (2012) and Dick et al. (2013). We derived functional response types using logistic regressions of the proportion of prey consumed as a function of prey density. Functional response curves were then modelled using maximum likelihood estimation (bbmle R package; Bolker, 2010) with Rogers' random predator equation (Rogers, 1972) for Type II curves with non-replacement of prey (Juliano, 2001). This provided estimates of attack rates 'a' and handling times 'h', the latter converted to estimated maximum feeding rates (1/h). Bootstrapping with replacement was then used to generate multiple curve fits (n = 1500) with 95% confidence intervals (CIs) around the mean curve (frair R package; Pritchard, 2014).

Zooplankton assemblage: data analysis

Prey selectivity on cladocerans, copepod adults and copepod nauplii in the field mesocosm experiments was estimated separately for each combination of *H. anomala* origin and experimental site, by calculating Pearre's selectivity index with Yates' correction for continuity (C; Pearre, 1982). A positive value of C indicates higher predation of a prey type

than expected compared to the amount of prey available, a value of 0 represents no difference and a negative value indicates lower predation of a prey type than expected. Statistical significance was tested using χ^2 and a Bonferroni correction of $\alpha = 0.017$.

Changes to Simpson's diversity (1/D) of zooplankton assemblages in uninvaded, invasion front and well-established sites were determined by comparing rarefaction curves. We used counts of cladocerans split into six families (Bosminidae, Daphniidae, Sididae, Chydoridae, Leptodoridae and Polyphemidae) and of copepod adults. Samples were randomly selected with replacement for calculations of unconditional 95% CIs. Curves were considered significantly different when CIs did not overlap at the highest abundance level of the smallest community (Magurran, 2004). We also used a one-way ANOVA and Tukey's HSDs for post hoc analysis to compare zooplankton density between uninvaded, invasion front and well-established sites. Rarefaction curve analysis was conducted in ESTIMATES (Colwell, 2013), and all other analyses were conducted in R (R Development Core Team, 2012).

RESULTS

Invasion front *H. anomala* had higher predation rates on *in* situ zooplankton than well-established *H. anomala* $(F_{1,16} = 4.36, P = 0.05)$, supporting our hypothesis. Predation rates increased with zooplankton prey density $(F_{3,16} = 49.28, P < 0.001)$. *Hemimysis anomala* origin and zooplankton density had significant interacting effects on predation rates $(F_{3,16} = 4.33, P = 0.02)$, with invasion front *H. anomala* consuming more than well-established *H. anomala* at the highest zooplankton density (t = 3.86, P = 0.02;Fig. 2).

In functional response experiments, invasion front *H. anomala* consumed more than well-established *H. anomala* (z = -5.74, P < 0.001), and consumption increased with prey density (z = -14.12, P < 0.001), consistent with field results. Logistic regression returned significantly negative linear coefficients (P < 0.001), indicating that both functional responses were of Type II (Table 2, Fig. 3). Invasion front *H. anomala* had much higher attack rates 'a', as reflected in lack of overlap of 95% CIs at low prey densities; however, maximum feeding rates converged at higher densities (Table 2, Fig. 3) – hence the significant interaction between *H. anomala* origin and prey density (z = 5.03, P < 0.001).

Prey selectivity in mesocosm experiments was similar between invasion front and well-established *H. anomala.* Both exhibited significant positive selection of cladocerans (C > 0, P < 0.01) and negative selection of copepod adults $(C < 0, P \le 0.01;$ Table 3). Copepod nauplii were negatively selected at the invasion front site (P < 0.001), with neutral selection at the well-established site $(C \approx 0, P > 0.10;$ Table 3).

Zooplankton community diversity was higher at the uninvaded site than at the invasion front site of *H. anomala*,

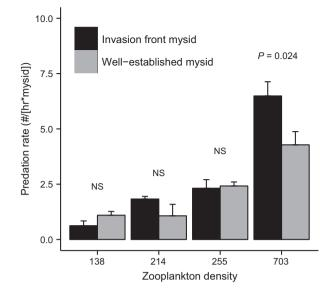


Figure 2 Predation rates of invasion front (black bars) and well-established *Hemimysis anomala* (grey bars) at zooplankton densities (prey/16.4 L) across invasion front and well-established sites and experimental nights. Error bars are \pm 1 SE, and NS indicates P > 0.05.

whereas the well-established site tended to have the lowest diversity (Fig. 4). The high amount of variation at the wellestablished site may be attributable to stormy conditions on the second night. The uninvaded site contained counts of all six of the identified cladoceran families, whereas the invasion front site lacked one family (Leptodoridae) and the wellestablished site lacked two (Leptodoridae and Polyphemidae); all sites contained copepods. The density of zooplankton also differed significantly between sites ($F_{2,33} = 26.63$, P < 0.001); the uninvaded site tended to have a higher mean density of zooplankton (603.8 \pm 14.2 prey/16.4 L) compared to both invasion front (P = 0.11; 1st night: 254.8 \pm 25.7, 2nd night: 702.8 \pm 40.1 prey/16.4 L) and well-established sites (P < 0.001; 1st night: 213.8 ± 10.7, 2nd night: 138.2 \pm 8.4 prey/16.4 L), with the lowest density found at the well-established site (P < 0.001).

DISCUSSION

Reciprocal transplant mesocosm experiments on two contrasting sites delineating a spatio-temporal gradient of invasion revealed that invasion front *H. anomala* had a higher predatory per capita effect on natural zooplankton communities than well-established *H. anomala*. Furthermore, the functional response analyses demonstrated higher attack rates of invasion front *H. anomala*. Similarly, spatio-temporal studies on invasive cane toads (Phillips, 2009; Brown *et al.*, 2013) and fishes (Raby *et al.*, 2010; Lopez *et al.*, 2012; Brandner *et al.*, 2013) found indications of higher predation by invasion front individuals compared to well-established individuals, although per capita effects were not measured. These previous studies collectively offer evidence of physical and behavioural differences

Table 2 Functional responses of *Hemimysis anomala* from invasion front and well-established sites in Ireland, fitted using logistic regressions and modelled with Roger's random predator equation for non-replacement of prey. Logistic regression first-order terms, attack rates 'a' and maximum feeding rates ('1/h') from the modelled curves are provided with associated *P*-values.

Site	First-order term, P-value	а	P-value	1/h	P-value
Invasion front	-0.043, < 0.001	9.8	< 0.001	71.4	< 0.001
Well-established	-0.025, < 0.001	4.2	< 0.001	76.9	< 0.001

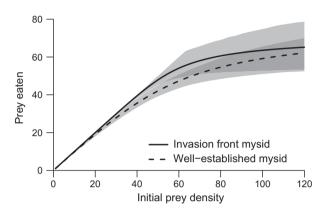


Figure 3 Type II functional responses on *Daphnia magna* (prey/170 mL) for invasion front (solid line) and wellestablished *Hemimysis anomala* (dashed line). Shaded areas are bootstrapped 95% confidence intervals, and darker shading indicates areas of overlap.

Table 3 Prey selection of invasion front (IF) and wellestablished *Hemimysis anomala* (WE) when preying on zooplankton at both sites, estimated using Pearre's selectivity index with Yates' correction for continuity (*C*) for cladocerans, copepod adults and copepod nauplii. Significant positive selection for prey (C > 0) and negative selection for prey (C < 0) are indicated in bold (P < 0.017). Values close to 0 are not significant and indicate neutral selection.

	IF site		WE site		
Prey type	WE origin	IF origin	WE origin	IF origin	
Cladocerans	0.05	0.11	0.14	0.08	
Copepod adults	-0.09	-0.06	-0.09	-0.07	
Copepod nauplii	-0.12	-0.07	0.03	0.00	

across multiple invasion gradients and invasive species (i.e. Table 1), whereas our study provides a novel invasion gradient comparison that directly measures heightened consumptive per capita effects at invasion fronts.

Functional response curves revealed a mechanistic distinction in the predation efficiency of *H. anomala* across the spatio-temporal contrast. Invasion front *H. anomala* had a greater ability to locate and capture prey (as measured by attack rates) at prey densities that resembled the natural zooplankton densities used in the mesocosm experiments; the highest natural prey density (0.043 prey mL⁻¹) was

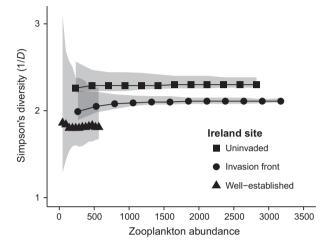


Figure 4 Rarefaction curves of Simpson's diversity index for zooplankton in Ireland. Shaded areas are bootstrapped 95% confidence intervals, and darker shading indicates areas of overlap.

equivalent to 8-prey trials (0.047 prey mL⁻¹) used in the functional response experiments. Functional responses began to diverge at the 8-prey trials, with more consistently high predation rates by invasion front H. anomala (8 \pm 0 prey eaten out of 8) than well-established H. anomala (7.67 ± 0.33) . We followed the prey depletion functional response design (Dick et al., 2014), given the difficulty of replacing consumed Daphnia and to minimize disturbance during the experiments. Non-replacement of prey can lead to an underestimation of attack rates (Alexander et al., 2012) and constrained our ability to observe greater differences in the slopes of the curves as invasion front and well-established H. anomala consumed all prey offered at lower prey densities (all prey were consumed in density trials \leq 30, and \leq 6, respectively). Invasion front H. anomala may have a more destabilizing effect on zooplankton populations than wellestablished H. anomala, as predators with Type II functional responses characterized by high attack rates can potentially lead to prey extinction (Dick et al., 2014). Maximum feeding rates of invasion front and well-established H. anomala were more similar and reflect the physiological limitations of digestion (Jeschke et al., 2002; Englund et al., 2011). The functional responses and mesocosm experiments indicated that the heightened predatory per capita effect of invasion front H. anomala is a behavioural response rather than a physiological adaptation.

Hemimvsis anomala positively selected cladocerans in our mesocosm experiments, in agreement with previous gut content analyses (Gallagher et al., 2011). However, copepod adults have been found to be more abundant in gut content analyses of H. anomala where abundances of cladocerans are relatively low (Borcherding et al., 2006). In our study, copepod adults were consistently consumed less than expected based on ambient densities, which was also observed by Ketelaars et al. (1999) who suggested that the dashing movements of copepods made them difficult for H. anomala to capture. We also observed that H. anomala ate fewer copepod nauplii than expected where cladoceran densities were higher (invasion front site), and they had a neutral response where the preferred prey were less available (well-established site); however, there was no observable difference in prey selection between invasion front and well-established H. anomala. Differences in prey selectivity may be exhibited when abundance levels of the invader are representative of the invasion front and wellestablished sites, allowing for potential differences in intraspecific competition. For example, Brandner et al. (2013) found that invasion front fish fed more selectively on preferred prey than fish at the well-established area owing to reduced intraspecific competition. The result that H. anomala from both sites had the same prey selectivity in the mesocosms, while provided with the same prey assemblage, supports the finding that a higher predation rate of invasion front H. anomala - and not different prey selectivity led to the difference observed at the highest zooplankton density.

The mesocosm and functional response experiments measured per capita effect components of impact with controlled abundances of H. anomala. Impact, as influenced by abundance (Parker et al., 1999), is expected to vary over spatiotemporal gradients, owing to the presence of fewer individuals at invasion fronts (Crooks, 2005; Phillips et al., 2010a). Hemimvsis anomala abundance is difficult to quantify, as a consequence of its swarming behaviour (Gallagher et al., 2011), so we did not attempt to measure it here. However, the zooplankton community comparisons between uninvaded, invasion front and well-established sites provided a correlative measure of impact as a function of both per capita effect and abundance of H. anomala. With this approach, we found that zooplankton diversity and density declined with time since invasion. Studies of an invasive fish also found that its overall impact on native prey abundance declined from well-established sites to the invasion front (Lederer et al., 2006; Brandner et al., 2013), even though invasion front fish were larger and in better condition (Brandner et al., 2013). Therefore, enhanced per capita effects of potentially larger, more voracious individuals at invasion fronts may not necessarily result in stronger overall impacts than at well-established sites, because of substantive differences in local invader abundance. Conversely, there may be a lag time (sensu Crooks, 2005) before detection of the full impact at the invasion front.

Correlative comparisons of invaded and uninvaded sites are the most common method of measuring impacts of invasive species; although they do not control for potential environmental differences between sites, they offer a powerful tool for impact assessment when combined with mechanistic experiments (Parker et al., 1999), as performed here. Further, our study provides a baseline comparison for future impact assessments along this invasion gradient as H. anomala continues to expand its range. To date, community-level impacts of H. anomala have been previously documented only in an artificial water body in the Netherlands (Ketelaars et al., 1999). Our study adds further evidence that H. anomala is a high-impact invader in natural water bodies (Ricciardi et al., 2012; Dick et al., 2013), like other freshwater mysids that are known to cause strong effects on the communities they invade (Spencer et al., 1991, Ricciardi et al., 2012).

Traits of invasive species that may influence impact also vary owing to local habitat conditions and thus may obscure trait differences resulting from the dispersal process. For instance, newly invading individuals have been found to have higher gut fullness than more established individuals, but it is not clear if this reflects differences in food availability across the invasion gradients or rather higher feeding rates of invasion front colonists (Raby et al., 2010; Brown et al., 2013). Differences in body size along spatio-temporal gradients of Round Goby invasion have revealed conflicting trends that may result from the influence of local habitat conditions that affect growth rates (Table 1; Ray & Corkum, 2001; Gutowsky & Fox, 2011; Brownscombe & Fox, 2012; Brandner et al., 2013). Our use of size-matched H. anomala in our predation rate comparisons minimized the influence of previous growth conditions owing to any potential site differences. Furthermore, our comparisons were conservative, as well-established H. anomala would be expected to have higher hunger levels - and therefore potentially higher predation rates - owing to lower zooplankton density at the wellestablished site. To further determine trait-based impact differences created during dispersal, additional controlled comparisons should be made that reduce the influence of habitat characteristics.

Invasive species tend to have higher impacts on recipient communities in which they represent novel taxa, presumably as a consequence of the lack of evolutionary exposure by the community to functionally similar organisms (Ricciardi & Atkinson, 2004). Thus, impacts at the invasion front may also be elevated in part owing to the native community lacking sufficient time to adapt to novel predation pressure (Diamond & Case, 1986, Cox & Lima, 2006). However, in Ireland, the invaded range of H. anomala overlaps with a functionally similar native mysid (M. salamaai). Moreover, our experiment was conducted 3-4 years following invasion. Zooplankton have antipredator defenses that can be induced by predator kairomones within a single generation (Stibor, 1992; Tollrian, 1993), and some behavioural responses can be triggered within hours of predator cue introduction (Lass & Spaak, 2003). For these reasons, we consider it unlikely that prey naïveté differed between our invasion front and well-established sites.

Effective management of biological invasions requires a predictive understanding of where and when invasive species will exert strong impacts (Heger & Trepl, 2003; Ricciardi et al., 2013). Our study is the first to directly compare per capita effects at sites that delineate a spatio-temporal gradient of invasion; further comparisons of per capita effects across invasion gradients will need to be made to determine the generality of our results. Higher predation rates, as shown here, and increased growth and body condition metrics of invasion front cane toads (Phillips, 2009; Brown et al., 2013), fishes (Raby et al., 2010; Lopez et al., 2012; Brandner et al., 2013) and H. anomala (in Quebec; J.C.I. pers. obs.) suggest that native communities at invasion fronts may be subjected to higher per capita effects of invasive species. Gene flow from individuals following the invasion front and local selection of optimal phenotypes will eventually erode spatio-temporal differences in per capita effects, while increasing abundance levels of the invasive species (Phillips et al., 2010a). There is, as yet, no theoretical framework that predicts the relative importance of per capita effect and abundance to the overall impact of invasive species (Parker et al., 1999). However, we hypothesize that as invasion fronts become well-established over time, maximal impacts will be temporarily reached at an optimal balance between declining per capita effects and increasing abundance of the invasive species. Spatio-temporal predictions of impact will benefit from further research on the relationship between per capita effect and abundance (Parker et al., 1999; Dick et al., 2014), particularly across such a transition. Furthermore, management efforts are likely to be more beneficial at the edge of an invasion front, given growing evidence that consumptive impacts are stronger there and that the cost of preventing spread is usually dwarfed by costs of controlling a well-established population (Leung et al., 2002).

ACKNOWLEDGEMENTS

We thank A. Garbett and D. Barrios-O'Neill for assistance with the mesocosm experiments. This research was funded by the Canadian Aquatic Invasive Species Network and by a Discovery grant from the Natural Sciences and Engineering Research Council (Canada) to AR. The McGill International Travel Award and the Group for Interuniversity Research in Limnology and Aquatic Environments provided additional support to JCI. The Leverhulme Trust and Natural Environment Research Council (UK) provided support to JTAD.

REFERENCES

Alexander, M.E., Dick, J.T.A., O'Connor, N.E., Haddaway, N.R. & Farnsworth, K.D. (2012) Functional responses of the intertidal amphipod *Echinogammarus marinus*: effects of prey supply, model selection and habitat complexity. *Marine Ecological Progress Series*, **468**, 191–202.

- Alexander, M.E., Dick, J.T.A., Weyl, O.L.F., Robinson, T.B. & Richardson, D.M. (2014) Existing and emerging high impact invasive species are characterized by higher functional responses than natives. *Biology Letters*, **10**, 20130946.
- Alford, R.A., Brown, G.P., Schwarzkopf, L., Phillips, B.L. & Shine, R. (2009) Comparisons through time and space suggest rapid evolution of dispersal behaviour in an invasive species. *Wildlife Research*, **36**, 23–28.
- Barrios-O'Neill, D., Dick, J.T.A., Emmerson, M.C., Ricciardi, A., MacIsaac, H.J., Alexander, M.E. & Bovy, H.C. (2014a) Fortune favors the bold: a higher predator reduces the impact of a native but not an invasive intermediate predator. *Journal of Animal Ecology*, 83, 693–701.
- Barrios-O'Neill, D., Dick, J.T.A., Ricciardi, A., MacIsaac, H.J. & Emmerson, M.C. (2014b) Deep impact: *in situ* functional responses reveal context–dependent interactions between vertically migrating invasive and native mesopredators and shared prey. *Freshwater Biology*, **59**, 2194–2203.
- Bolker, B.M. (2010) bbmle: Tools for General Maximum Likelihood Estimation. R package version 1.0.15. http:// CRAN.R-project.org/package=bbmle.
- Borcherding, J., Murawski, S. & Arndt, H. (2006) Population ecology, vertical migration and feeding of the Ponto-Caspian invader *Hemimysis anomala* in a gravel-pit lake connected to the River Rhine. *Freshwater Biology*, **51**, 2376–2387.
- Brandner, J., Cerwenka, A.F., Schliewen, U.K. & Geist, J. (2013) Bigger is better: characteristics of Round Gobies forming an invasion front in the Danube River. *PLoS One*, **8**, e73036.
- Brown, G.P., Kelehear, C. & Shine, R. (2013) The early toad gets the worm: cane toads at an invasion front benefit from higher prey availability. *Journal of Animal Ecology*, **82**, 854–862.
- Brownscombe, J.W. & Fox, M.G. (2012) Range expansion dynamics of the invasive round goby (*Neogobius melanostomus*) in a river system. *Aquatic Ecology*, **46**, 175–189.
- Burton, O.J., Phillips, B.L. & Travis, J.M.J. (2010) Trade-offs and the evolution of life-histories during range expansion. *Ecology Letters*, **13**, 1210–1220.
- Chapple, D.G., Simmonds, S.M. & Wong, B.B.M. (2012) Can behavioural and personality traits influence the success of unintentional species introductions? *Trends in Ecology and Evolution*, **27**, 57–64.
- Colwell, R.K. (2013) EstimateS: Statistical estimation of species richness and shared species from samples. Version 9. User's Guide and application published at http://purl.oclc.org/estimates.
- Cote, J., Clobert, J., Brodin, T., Fogarty, S. & Sih, A. (2010a) Personality-dependent dispersal: characterization, ontogeny and consequences for spatially structured populations. *Philosophical Transactions of the Royal Society B: Biological Sciences*, **365**, 4065–4076.
- Cote, J., Fogarty, S., Weinersmith, K., Brodin, T. & Sih, A. (2010b) Personality traits and dispersal tendency in the invasive mosquitofish (*Gambusia affinis*). *Proceedings of the Royal Society B*, **277**, 1571–1579.

- Cox, J.G. & Lima, S.L. Naiveté and an aquatic-terrestrial dichotomy in the effects of introduced predators. *Trends in Ecology and Evolution*, **21**, 674–680.
- Crooks, J.A. (2005) Lag times and exotic species: the ecology and management of biological invasions in slow-motion. *Ecoscience*, **12**, 316–329.
- Diamond, J. & Case, T.J. (1986) Overview: introductions, extinctions, exterminations, and invasions. *Community ecology* (ed. by J. Diamond and T.J. Case), pp. 65–79. Harper and Row, London.
- Dick, J.T.A., Gallagher, K., Avlijas, S., Clarke, H., Lewis, S., Leung, S., Minchin, D., Caffrey, J., Alexander, M., Maguire, C., Harrod, C., Reid, N., Haddaway, N., Farnsworth, K., Penk, M. & Ricciardi, A. (2013) Ecological impacts of an invasive predator explained and predicted by comparative functional responses. *Biological Invasions*, **15**, 837–846.
- Dick, J.T.A., Alexander, M.E., Jeschke, J.M., Ricciardi, A., MacIsaac, H.J., Robinson, T.B., Kumschick, S., Weyl, O.L.F., Dunn, A.M., Hatcher, M.J., Paterson, R.A., Farnsworth, K.D. & Richardson, D.M. (2014) Advancing impact prediction and hypothesis testing in invasion ecology using a comparative functional response approach. *Biological Invasions*, 16, 735–753.
- Dodd, J.A., Dick, J.T.A., Alexander, M.E., MacNeil, C., Dunn, A.M. & Aldridge, D.C. (2014) Predicting the ecological impacts of a new freshwater invader: functional responses and prey selectivity of the 'killer shrimp', *Dikerogammarus villosus*, compared to the native *Gammarus pulex. Freshwater Biology*, **59**, 337–352.
- Duckworth, R.A. & Badyaev, A.V. (2007) Coupling of dispersal and aggression facilitates the rapid range expansion of a passerine bird. *Proceedings of the National Academy of Sciences USA*, **104**, 15017–15022.
- Englund, G., Ohlund, G., Hein, C.L. & Diehl, S. (2011) Temperature dependence of the functional response. *Ecology Letters*, **14**, 914–921.
- Gallagher, K., Reid, N., Maguire, C.M., Harrod, C. & Dick, J.T.A. (2011) Potential impact of a new freshwater invader: the bloody-red shrimp (*Hemimysis anomala*). Report prepared by the Natural Heritage Research Partnership, Quercus, Queen's University Belfast for the Northern Ireland Environment Agency and Inland Fisheries Ireland. Northern Ireland Environment Agency Research and Development Series No. 11/13.
- Gutowsky, L.F.G. & Fox, M.G. (2011) Occupation, body size and sex ratio of round goby (*Neogobius melanostomus*) in established and newly invaded areas of an Ontario river. *Hydrobiologia*, **671**, 27–37.
- Haddaway, N.R., Wilcox, R.H., Heptonstall, R.E.A., Griffiths, H.M., Mortimer, R.J.G., Christmas, M. & Dunn, A.M. (2012) Predatory functional response and prey choice identify predation differences between native/invasive and parasitised/unparasitised crayfish. *PLoS One*, 7, e32229.
- Heger, T. & Trepl, L. (2003) Predicting biological invasions. *Biological Invasions*, **5**, 313–321.

- Holling, C.S. (1959) Some characteristics of simple types of predation and parasitism. *The Canadian Entomologist*, **92**, 385–398.
- Holling, C.S. (1966) The functional response of invertebrate predators to prey density. *Memoirs of the Entomological Society of Canada*, **48**, 1–86.
- Iacarella, J.C., Dick, J.T.A., Alexander, M.E. & Ricciardi, A. (2015) Ecological impacts of invasive alien species along temperature gradients: testing the role of environmental matching. *Ecological Applications*, http://dx.doi.org/10.1890/ 14-0545.1.
- Jeschke, J.M., Kopp, M. & Tollrian, R. (2002) Predator functional responses: discriminating between handling and digesting prey. *Ecological Monographs*, **72**, 95–112.
- Juliano, S. (2001) Nonlinear curve fitting. *Design and analysis of ecological experiments* (ed. by S.M. Scheiner and J. Gurevitch), pp. 179–196. Chapman and Hall, New York, NY.
- Ketelaars, H.A.M., Lambregts-van de Clundert, F.E., Carpentier, C.J., Wagenvoort, A.J. & Hoogenboezem, W. (1999) Ecological effects of the mass occurrence of the Ponto-Caspian invader, *Hemimysis anomala* GO Sars, 1907 (Crustacea: Mysidacea), in a freshwater storage reservoir in the Netherlands, with notes on its autecology and new records. *Hydrobiologia*, **394**, 233–248.
- Lass, S. & Spaak, P. (2003) Chemically induced anti-predator defences in plankton: a review. *Hydrobiologia*, **491**, 221–239.
- Lederer, A., Massart, J. & Janssen, J. (2006) Impact of round gobies (*Neogobius melanostomus*) on dreissenids (*Dreissena polymorpha* and *Dreissena bugensis*) and the associated macroinvertebrate community across an invasion front. *Journal of Great Lakes Research*, **32**, 1–10.
- Leung, B., Lodge, D.M., Finnoff, D., Shogren, J.F., Lewis, M.A. & Lamberti, G. (2002) An ounce of prevention or a pound of cure: bioeconomic risk analysis of invasive species. *Proceedings of the Royal Society B*, 269, 2407–2413.
- Llewellyn, D., Phillips, B.L., Alford, R.A., Schwarzkopf, L. & Shine, R. (2010) Locomotor performance in an invasive species: cane toads from the invasion front have greater endurance, but not speed, compared to conspecifics from a long-colonized area. *Oecologia*, **162**, 343–348.
- Lopez, D.P., Jungman, A.A. & Rehage, J.S. (2012) Nonnative African jewelfish are more fit but not bolder at the invasion front: a trait comparison across an Everglades range expansion. *Biological Invasions*, **14**, 2159–2174.
- Mack, R.N., Simberloff, D., Lonsdale, W.M., Evans, H., Clout, M. & Bazzaz, F.A. (2000) Biotic invasions: causes, epidemiology, global consequences, and control. *Ecological Applications*, **10**, 689–710.
- Magurran, A.E. (2004) *Measuring biological diversity*. Blackwell Science Ltd, Oxford.
- Martin, L.B. & Fitzgerald, L. (2005) A taste for novelty in invading house sparrows, *Passer domesticus*. *Behavioral Ecology*, **16**, 702–707.

- Minchin, D. & Boelens, R. (2010) *Hemimysis anomala* is established in the Shannon River Bason District in Ireland. *Aquatic Invasions*, **5**, S71–S78.
- Minchin, D. & Holmes, J.M.C. (2008) The Ponto-Caspian mysid, *Hemimysis anomala* G.O. Sars 1907 (Crustacea), arrives in Ireland. *Aquatic Invasions*, **3**, 247–249.
- Parker, I.M., Simberloff, D., Lonsdale, W.M., Goodell, K., Wonham, M., Kareiva, P.M., Williamson, M.H., Von Holle, B., Moyle, P.B., Byers, J.E. & Goldwasser, L. (1999) Impact: toward a framework for understanding the ecological effects of invaders. *Biological Invasions*, 1, 3–19.
- Pearre, S. (1982) Estimating prey preference by predators uses of various indexes, and a proposal of another based on chi-2. *Canadian Journal of Fisheries and Aquatic Sciences*, **39**, 914–923.
- Phillips, B.L. (2009) The evolution of growth rates on an expanding range edge. *Biology Letters*, **5**, 802–804.
- Phillips, B.L., Brown, G.P. & Shine, R. (2010a) Life-history evolution in range-shifting populations. *Ecology*, **91**, 1617–1627.
- Phillips, B.L., Brown, G.P. & Shine, R. (2010b) Evolutionarily accelerated invasions: the rate of dispersal evolves upwards during the range advance of cane toads. *Journal of Evolutionary Biology*, 23, 2595–2601.
- Pritchard, D.W. (2014) Frair: Functional response analysis in R. R package version 0.4. http://CRAN.R-project.org/package=frair.
- R Development Core Team (2012) *R: A language and environment for statistical computing.* R Foundation for Statistical Computing, Vienna, Austria.
- Raby, G.D., Gutowsky, L.F.G. & Fox, M.G. (2010) Diet composition and consumption rate in Round Goby (*Neogobius melanostomus*) in its expansion phase in the Trent River, Ontario. *Environmental Biology of Fishes*, **89**, 143–150.
- Ray, W.J. & Corkum, L.D. (2001) Habitat and site affinity of the Round Goby. *Journal of Great Lakes Research*, **27**, 329–334.
- Rehage, J.S., Barnett, B.K. & Sih, A. (2005) Foraging behaviour and invasiveness: do invasive *Gambusia* exhibit higher feeding rates and broader diets than their noninvasive relatives? *Ecology of Freshwater Fish*, **14**, 352–360.
- Ricciardi, A. & Atkinson, S.K. (2004) Distinctiveness magnifies the impact of biological invaders in aquatic ecosystems. *Ecology Letters*, **7**, 781–784.
- Ricciardi, A., Avlijas, S. & Marty, J. (2012) Forecasting the ecological impacts of the *Hemimysis anomala* invasion in North America: lessons from other freshwater mysid introductions. *Journal of Great Lakes Research*, **38**, 7–13.
- Ricciardi, A., Hoopes, M.F., Marchetti, M.P. & Lockwood, J.L. (2013) Progress toward understanding the ecological impacts of non-native species. *Ecological Monographs*, 83, 263–282.

- Rogers, D. (1972) Random search and insect population models. *Journal of Animal Ecology*, **41**, 369–383.
- Sol, D. & Lefebvre, L. (2000) Behavioural flexibility predicts invasion success in birds introduced to New Zealand. *Oikos*, **90**, 599–605.
- Sol, D., Timmermans, S. & Lefebvre, L. (2002) Behavioural flexibility and invasion success in birds. *Animal Behaviour*, 63, 495–502.
- Spencer, C.N., McClelland, B.R. & Stanford, J.A. (1991) Shrimp stocking, salmon collapse, and eagle displacement. *BioScience*, **41**, 14–21.
- Stibor, H. (1992) Predator induced life-history shifts in a freshwater cladoceran. *Oecologia*, **92**, 162–165.
- Strayer, D.L., Eviner, V.T., Jeschke, J.M. & Pace, M.L. (2006) Understanding the long-term effects of species invasions. *Trends in Ecology and Evolution*, **21**, 645–651.
- Tollrian, R. (1993) Neckteeth formation in *Daphnia pulex* as an example of continuous phenotypic plasticity morphological effects of *Chaoborus* kairomone concentration and their quantification. *Journal of Plankton Research*, **15**, 1309–1318.
- Vanderploeg, H.A., Bowers, J.A., Chapelski, O. & Soo, H.K. (1982) Measuring *in situ* predation by *Mysis relicta* and observations on under-dispersed microdistributions of zooplankton. *Hydrobiologia*, **93**, 109–119.
- Vanderploeg, H.A., Liebig, J.R. & Omair, M. (1993) *Bythotrephes* predation on Great Lakes zooplankton measured by an *in situ* method – implications for zooplankton community structure. *Archiv für Hydrobiologie*, **127**, 1–8.

BIOSKETCHES

Josephine C. lacarella is a Tomlinson Doctoral Fellow at McGill University. She is interested in how abiotic and biotic contexts affect the impact of invasive species.

Jaimie T. A. Dick is a professor at Queen's University Belfast. He tackles the problems of understanding and predicting invasive species impacts by scaling up from the behaviour of individuals to population and community-level patterns.

Anthony Ricciardi is an associate professor at McGill University. His research aims to develop a predictive understanding of the ecological impacts of invasive species, using a combination of statistical and experimental methods.

Author contributions: J.C.I. designed the experiments, collected and analysed the data, and led the writing. A.R. and J.T.A.D. supervised the work and contributed to the writing. All authors conceived the research.

Editor: Jacqueline Beggs